

Assembly Instruction ITEM NO.: 9545BU-1 MODULAR CHAIR W/REMOVABLE PILLOW & BOLSTER

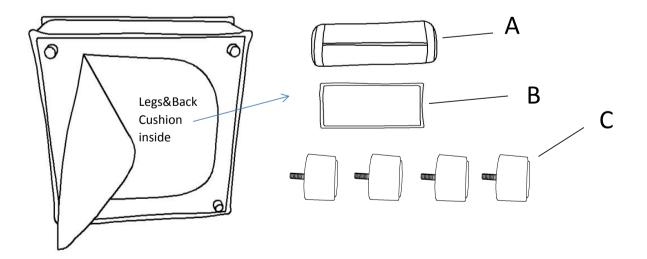
NOTE: Please identify and locate all assembly parts (see parts list) before discarding any packing materials. Some parts may have become loose during transit.

COMPONENT LIST

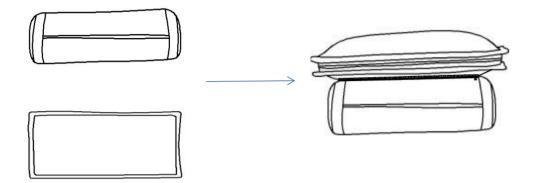
NO.	DRAWING	QTY	DESCRIPTION
А		1	PILLOW
В		1	BOLSTER
С		4	PLASTIC LEG
D		1	SEAT

STEP# 1

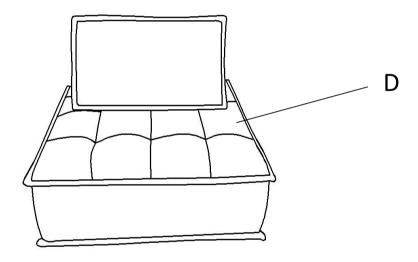
Parts are stored inside the bottom of the seat. Please take out for assembly.



STEP# 2 Zip the pillow and bolster as follow.

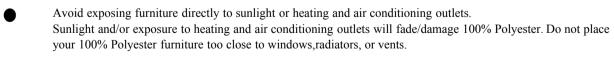


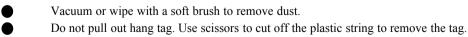
STEP# 3 Place bolster and pillow on seat and fix properly.



Care Instruction for 100% Polyester Furniture.

In order to maintain the original appearance of your 100% Polyester match furniture, please follow below simple care procedures:





E For items use on wooden floor, hard surfaces or carpets, it is recommended to Install protective pads under all legs and supports to avoid/prevent from damages/scratches and discoloration.