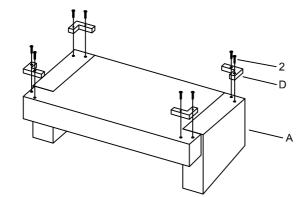


Assembly Instruction

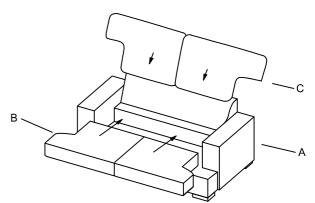
LOVE SEAT ITEM# : 9318CBN-2 LOVESEAT

PART LIST			HARDWARE LIST				
LOVESEAT FRAME		1 PC	1	ALLEN KEY		5 x 75 mm	1 PC
SEAT CUSHION		2 PCS	2	BOLT	Quuunuunuu	5/16 x 4"	8 PCS
BACK CUSHION	[]	2 PCS					
WOODEN LEG	Ŵ	4 PCS					
PILLOW		2 PCS					
;	SEAT CUSHION BACK CUSHION WOODEN LEG	SEAT CUSHION	SEAT CUSHION 2 PCS BACK CUSHION 2 PCS WOODEN LEG 4 PCS	SEAT CUSHION 2 PCS 2 BACK CUSHION 2 PCS 2 WOODEN LEG 2 4 PCS	SEAT CUSHION Image: Constraint of the second seco	SEAT CUSHION Image: Constraint of the second seco	SEAT CUSHION Image: Constraint of the second seco

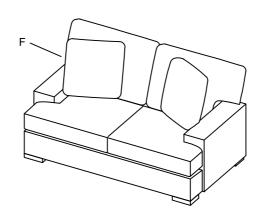
STEP 1



STEP 2



STEP 3





Care instruction for textured plush microfiber Furniture: In order to maintain the original appearance of your textured plush microfiber furniture, please follow below simple care procedures:

•Avoid exposing furniture directly to sunlight or heating and air conditioning outlets. Sunlight and or exposure to heating and air conditioning outlets will fade/damage textured plush

wicrofiber.Vacuum or wipe with a soft cloth to remove dust.

For items use on wooden floor, hard surfaces or carpets, it is recommended to Install protective pads under all legs and supports to avoid/prevent from damages/scratches and discoloration.